

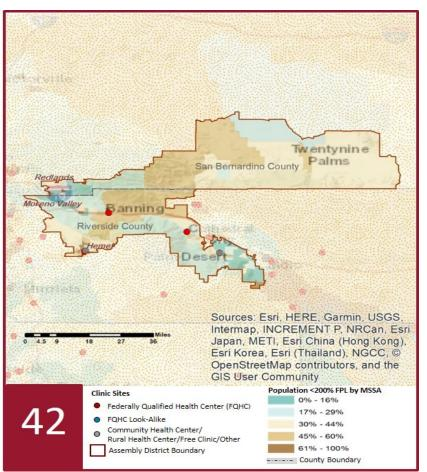
# 2019 Profile of Community Health Centers Assembly District 42



# Assemblymember Chad Mayes

## The Clinics

Community Health Centers (CHCs) are nonprofit health care practices located in low income and medically underserved areas. CHCs share a common mission to serve everyone who walks through their doors, regardless of their ability to pay. The term CHC include Federally Qualified Health Centers (FQHC), FQHC Look-Alikes, Migrant Health Centers, Rural and Frontier Health Centers, and Free Clinics. CHCs are an essential segment of the safety net. In many California Counties, they provide a significant proportion of comprehensive primary care services to those who are publicly subsidized or uninsured.



_		_	
C	linic	: Ty	'pes

Total Number of CHCs	/
Federally Qualified Health Center Sites (FQHC)	5
FQHC Look-Alike Sites	0
Rural Health Center Sites (95-210 RHC)	0

### Demographics

Patients	21,934	
Male	7,583	35%
Female	14,351	65%
19 Years & Under	3,044	14%
Encounters	66.818	

#### Poverty Level

Under 100%	14,778	67%
100 - 138%	2,658	12%
139 - 200%	1,916	9%
201 - 400%	1,130	5%
Over 400%	566	3%
Unknown	886	4%

Age

66

343

780

0%

2%

4%

16%

### 1 - 4 Years 5 - 12 Years

1%

Less than 1 Year

Race			Et	hnicity		13 - 14 Years	193	1%
White (non-hispanic)	15,620	71%	Hispanic	10,412	47%	15 - 19 Years	1,662	8%
Black	1,203	5%	Non-Hispanic	9,473	43%	20 - 34 Years	9,469	43%
Native American	223	1%	Unknown	2,049	9%	35 - 44 Years	3,338	15%
Asian/Pacific Islander	448	2%				45 - 64 Years	5,101	23%
More than one Race	353	2%	AG/Migra	atory Workers	5	More than 65 Years	982	4%
Other/ Unknown	4,087	19%	Patients	115	1%			

439

# california health advocates

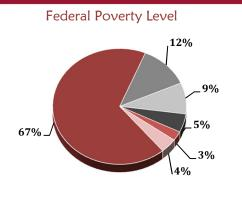
Primary Language Not English

Language

Encounters

# 2019 Profile of Community Health Centers Assembly District 42

# **Assemblymember Chad Mayes**

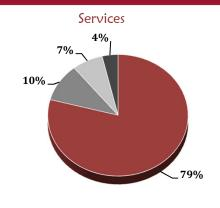


**100 - 138%** 

OVER 400%

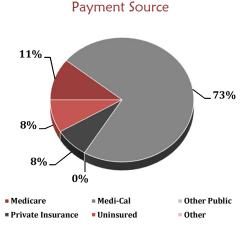
■ Under 100%

**201 - 400%** 



■ Mental Health

■ Other



Services	Provider	FTEs	Encounter	^S	
Medical*	19.3	57%	52,909	79%	
Dental**	4.7	14%	6,750	10%	
Mental Health***	5.7	17%	4,731	7%	
Other****	4.0	12%	2,462	4%	

Medical

■ Dental

**139 - 200%** 

Unknown

# % of CHCs providing other significant services

Vision Services	0%
Basic Lab Services	71%
Radiology Services	14%
Pharmacy Services	29%
Urgent Care Services	0%
Substance Abuse Services	14%
Women's Health Services	86%

#### Revenue and Utilization by Payment Source

Program	Patients	***	Encounte	rs
Medicare	1,131	5%	6,277	9%
Medi-Cal	12,028	55%	42,152	63%
Other Public	-	0%	-	0%
Private Insurance	1,864	8%	4,439	7%
Uninsured Services	6,846	31%	4,956	7%
Covered California	65	0%	151	0%
PACE	-	0%	-	0%
Other	-	0%	-	0%
BCCCP**	301	1%	400	1%
CHDP**	81	0%	202	0%
Family PACT**	4,490	20%	8,241	12%

Gross Patient Revenue (charged) \$16,855,635 Net Patient Revenue (collected) \$11,114,821

#### Other Operating Revenue

Federal Funds	\$ 3,797,789
State Funds	\$ 7,424
County/Local Funds	\$ 119,735
Private	\$ 453,857
Donations/Contributions	\$ 17,475
Other	\$ 13,334

TOTAL OPERATING REVENUE

\$4,409,614

\*\*Patient counts for Episodic programs (BCCCP, CHDP, Family PACT and Other Episodic Programs) are duplicated. Episodic Programs include Breast Cancer Programs such as the Breast Cancer Early Detection Program (BCCCP) and the Breast and Cervical Cancer Control Program (BCCCP); CHDP = Child Health and Disability Prevention Program; Family PACT = Family Planning Access Care and Treatment Program and other payers covered by a grant.

Because of their philosophy and by necessity, CCHCs have been vigilant about controlling the cost of care, and the untoward effects of deferred or neglected care, by promoting a broad range of preventive health services specifically targeted to the particular needs of their communities and patient populations. The Federal Office of Management and Budget has found the Health Center Program to be one of the ten most effective federal programs and the most effective program under the federal Health and Human Services Agency. Despite enormous challenges, CCHCs have persisted in their mission to serve their local communities.

Profile created by Jeanita Harris, Sr. Data Analyst, CPCA. Data is based on 2017 OSHPD AUR.



<sup>\*</sup>Physicians; Physician Assistants; Family Nurse Practitioners; Certified Nurse Midwives and Visiting Nurses.
\*\*\*Psychiatrists; Clinical Psychologists; Licensed Clinical Social Workers. \*\*\*\*Other providers billable to Medi-Cal and other CPSP providers not listed.