

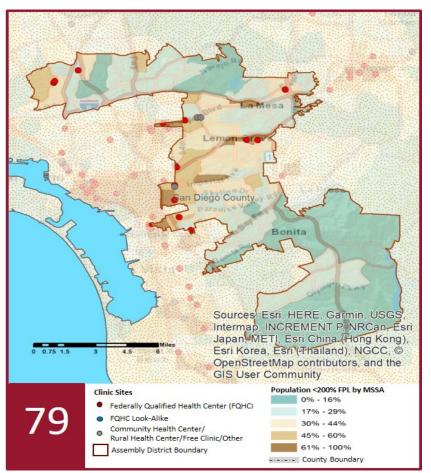
2019 Profile of Community Health Centers Assembly District 79



Assemblymember Shirley N. Weber

The Clinics

Community Health Centers (CHCs) are nonprofit health care practices located in low income and medically underserved areas. CHCs share a common mission to serve everyone who walks through their doors, regardless of their ability to pay. The term CHC include Federally Qualified Health Centers (FQHC), FQHC Look-Alikes, Migrant Health Centers, Rural and Frontier Health Centers, and Free Clinics. CHCs are an essential segment of the safety net. In many California Counties, they provide a significant proportion of comprehensive primary care services to those who are publicly subsidized or uninsured.



Clinic Types

Total Number of CHCs	17
Federally Qualified Health Center Sites (FQHC)	13
FQHC Look-Alike Sites	0
Rural Health Center Sites (95-210 RHC)	0

Demographics

Patients	101,128	
Male	38,892	38%
Female	62,236	62%
19 Years & Under	28,374	28%
Encounters	427,234	

Poverty Level

Under 100%	70,039	69%
100 - 138%	11,629	11%
139 - 200%	6,575	7%
201 - 400%	2,452	2%
Over 400%	597	1%
Unknown	9,836	10%

Less than 1 Year

1 - 4 Years

5 - 12 Years

Age

1.862

6,161

10,959

2%

6%

11% 2% 7% 32% 12% 22% 6%

29%

Race			Eti	nnicity		13 - 14 Years	2,155	
White (non-hispanic)	52,594	52%	Hispanic	48,735	48%	15 - 19 Years	7,237	
Black	12,183	12%	Non-Hispanic	47,998	47%	20 - 34 Years	32,550	
Native American	634	1%	Unknown	4,395	4%	35 - 44 Years	12,289	
Asian/Pacific Islander	11,325	11%				45 - 64 Years	22,177	
More than one Race	1,698	2%	AG/Migra	itory Worker	S	More than 65 Years	5,738	
Other/ Unknown	22,694	22%	Patients	466	0%			
			Encounters	1,821	0%	L	.anguage	



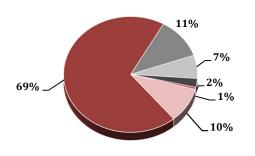
Primary Language Not English

2019 Profile of Community Health Centers Assembly District 79

Assemblymember Shirley N. Weber

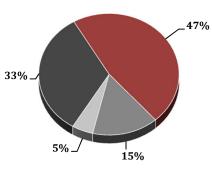


Federal Poverty Level





Services



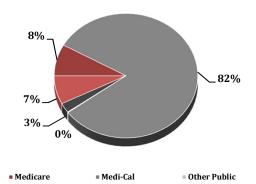
Medical	Dental	Mental Health	■ Othe

Services	Provider l	FTEs	Encounters	
Medical*	77.2	50%	200,075	47%
Dental**	36.5	24%	65,254	15%
Mental Health***	18.7	12%	20,893	5%
Other****	21.5	14%	141,166	33%

^{*}Physicians; Physician Assistants; Family Nurse Practitioners; Certified Nurse Midwives and Visiting Nurses.

***Psychiatrists; Clinical Psychologists; Licensed Clinical Social Workers. ***Other providers billable to Medi-Cal and other CPSP providers not listed.

Payment Source



% of CHCs providing other significant services

Other

Uninsured

■ Private Insurance

Vision Services	18%
Basic Lab Services	71%
Radiology Services	12%
Pharmacy Services	24%
Urgent Care Services	12%
Substance Abuse Services	24%
Women's Health Services	71%

Revenue and Utilization by Payment Source

Program	Patients**		Encounte	rs
Medicare	5,388	5%	23,224	5%
Medi-Cal	65,153	64%	232,202	54%
Other Public	3	0%	478	0%
Private Insurance	3,160	3%	7,101	2%
Uninsured Services	23,293	23%	21,054	5%
Covered California	1,947	2%	5,578	1%
PACE	-	0%	-	0%
Other	2,184	2%	114,674	27%
BCCCP**	591	1%	1,467	0%
CHDP**	2,142	2%	3,343	1%
Family PACT**	10,521	10%	18,113	4%

^{**}Patient counts for Episodic programs (BCCCP, CHDP, Family PACT and Other Episodic Programs) are duplicated. Episodic Programs include Breast Cancer Programs such as the Breast Cancer Early Detection Program (BCCCP) and the Breast and Cervical Cancer Control Program (BCCCP); CHDP = Child Health and Disability Prevention Program; Family PACT = Family Planning Access Care and Treatment Program and other payers covered by a grant.

Gross Patient Revenue (charged) \$95,009,700 Net Patient Revenue (collected) \$61,958,958

Other Operating Revenue

Federal Funds	\$ 7,212,766
State Funds	\$ 292,840
County/Local Funds	\$ 148,988
Private	\$ 1,092,278
Donations/Contributions	\$ 98,196
Other	\$ 3,510,895

TOTAL OPERATING REVENUE

\$12,355,963

Because of their philosophy and by necessity, CCHCs have been vigilant about controlling the cost of care, and the untoward effects of deferred or neglected care, by promoting a broad range of preventive health services specifically targeted to the particular needs of their communities and patient populations. The Federal Office of Management and Budget has found the Health Center Program to be one of the ten most effective federal programs and the most effective program under the federal Health and Human Services Agency. Despite enormous challenges, CCHCs have persisted in their mission to serve their local communities.

Profile created by Jeanita Harris, Sr. Data Analyst, CPCA. Data is based on 2017 OSHPD AUR.

