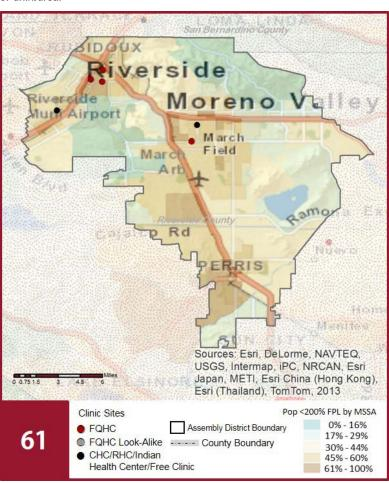
# California Community Clinics and Health Centers

# 2017 Assembly District 61 Assemblymember Jose Medina



#### The Clinics

Community Clinics and Health Centers (CCHCs) are nonprofit health care practices located in low income and medically underserved areas. CCHCs share a common mission to serve everyone who walks through their doors, regardless of their ability to pay. The term CCHC include Federally Qualified Health Centers (FQHC), FQHC Look-Alikes, Migrant Health Centers, Rural and Frontier Health Centers, and Free Clinics. CCHCs are an essential segment of the safety net. In many California Counties, they provide a significant proportion of comprehensive primary care services to those who are publicly subsidized or uninsured.



### Clinic Types

Total Number of CCHCs	6
Federally Qualified Health Center sites	4
Federally Qualified Health Center Look-Alike sites	0
95-210 Rural Health Center sites	0

#### The Patients

#### **Demographics**

Patients	42,767	
Female	34,780	81%
Male	7,987	19%
19 Years & Under	9,953	23%
Encounters	105,140	

#### **Poverty Levels**

Under 100%	22,932	54%
100-138%	7,915	19%
139-200%	1,781	4%
201-400%	957	2%
Above 400%	207	0%
Unknown	8,975	21%

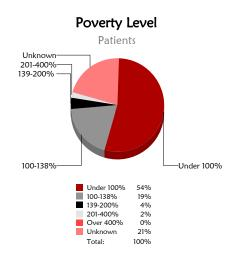
Race Ethnicity				Age				
White (including Hispanic)	29,025	68%	Hispanic	23,207	54%	Less than 1 Year	276	1%
Black	5,657	13%	Non-Hispanic	16,956	40%	1 - 4 Years	1,194	3%
Native American	260	1%	Unknown	2,604	6%	5 - 12 Years	2,733	6%
Asian/ Pacific Islander	1,701	4%				13 - 14 Years	609	1%
More Than One Race	571	1%	Migratory Workers			15 - 19 Years	5,141	12%
Other/ Unknown	5,553	13%				20 - 34 Years	23,145	54%
			Patients	184	0%	35 - 44 Years	4,587	11%
Language	2		Encounters	610	1%	45 - 64 Years	4,455	10%
Primary Language Not Engli	sh	7%				Over 65 Years	627	1%

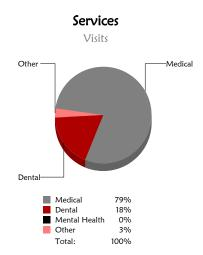


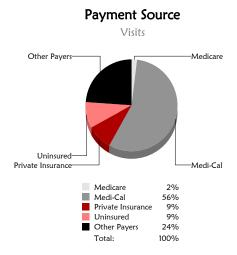
# California Community Clinics and Health Centers











#### The Services

	Provid	er FTEs	Enco	unters	Top Community Services
Medical *	21	74%	83,149	79%	Outreach
Dental **	4	15%	19,223	18%	Education Homeless
Mental Health ***	0	0%	0	0%	Nutrition
Other***	3	11%	2,768	3%	Social Services
Total	28		105,140		30Clai 3et vices

<sup>\*</sup>Physicians, physician assistants, family nurse practioners, certified nurse midwives, visiting nurses. \*\*Dentists and Registered Dental Hygienists \*\*\*Psychiatrists, clinical psychologists, and licensed clinical social workers. \*\*\*\*Other providers billable to Medi-Cal

## Revenue and Utilization by Payment Source

Program	Patients	. ^ ^	Encou	nters	Kevenue	
Medicare	475	1%	2,026	2%	Gross Patient Revenue Net Patient Revenue	\$23,627,106
Medi-Cal	19,820	46%	58,714	56%	Net Patient Revenue	\$13,868,159
All County ^ ^ ^	0	0%	0	0%		
Covered California	213	0%	484	0%	Other Operating Revenue	
PACE Patients	0	0%	0	0%	Federal	\$2,474,819
Private Insurance	5,423	13%	9,675	9%	State	\$2,474,619
Uninsured Services ^ ^ ^ ^	16,796	39%	9,527	9%	County/Local	\$60,548
Other	40	0%	149	0%	Private	\$445.947
BCCCP^^	0	0%	0	0%	Donations/Contributions	\$36.515
CHDP^^	30	0%	46	0%	Other	\$183,257
Family PACT ^ ^	13,215	31%	24,519	23%	Other	3105,257

<sup>^</sup> Patient counts for Episodic programs (BCCP, CHDP, Family PACT) are duplicated. BCCCP = Breast and Cervical Cancer Control Program; CHDP = Child Health and Disability Prevention Program;

Because of their philosophy and by necessity, CCHCs have been vigilant about controlling the cost of care, and the untoward effects of deferred or neglected care, by promoting a broad range of preventive health services specifically targeted to the particular needs of their communities and patient populations. The federal Office of Management and Budget has found the Health Center Program to be one of the ten most effective federal programs and the most effective program under the federal Health and Human Services Agency. Despite enormous challenges, CCHCs have persisted in their mission to serve their local communities.

All information compiled by Jeanita Harris, Sr. Data Analyst, CPCA. Numbers are based on 2015 OSHPD data.



Family PACT = Family Planning Access Care and Treatment program.

County Indigent/CMSP/MISP, San Diego County Medical Plan, LA County Public/Private Parternship, and Other County Programs.

<sup>^ ^ ^</sup> Free and Self-Pay/ Sliding Fee Programs.