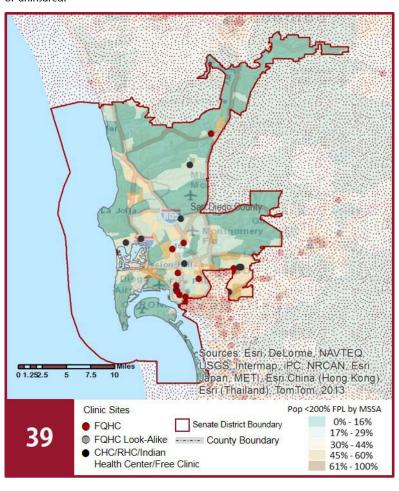
# California Community Clinics and Health Centers

# 2017 Senate District 39 Senator Toni G. Atkins



#### The Clinics

Community Clinics and Health Centers (CCHCs) are nonprofit health care practices located in low income and medically underserved areas. CCHCs share a common mission to serve everyone who walks through their doors, regardless of their ability to pay. The term CCHC include Federally Qualified Health Centers (FQHC), FQHC Look-Alikes, Migrant Health Centers, Rural and Frontier Health Centers, and Free Clinics. CCHCs are an essential segment of the safety net. In many California Counties, they provide a significant proportion of comprehensive primary care services to those who are publicly subsidized or uniqued.



## Clinic Types

Total Number of CCHCs	24
Federally Qualified Health Center sites	13
Federally Qualified Health Center Look-Alike sites	0
95-210 Rural Health Center sites	0

#### The Patients

#### Demographics

Patients	136,659	
Female	89,121	65%
Male	47,538	35%
19 Years & Under	28,642	21%
Encounters	422.392	

#### **Poverty Levels**

Under 100%	84,744	62%
100-138%	15,274	11%
139-200%	8,072	6%
201-400%	4,868	4%
Above 400%	1,836	1%
Unknown	21,865	16%

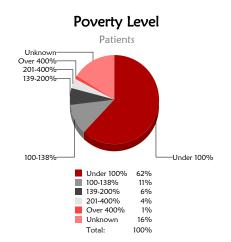
Race	Race			Ethnicity			Age		
White (including Hispanic)	82,479	60%	Hispanic	43,927	32%	Less than 1 Year	2,158	2%	
Black	13,090	10%	Non-Hispanic	80,881	59%	1 - 4 Years	6,000	4%	
Native American	1,957	1%	Unknown	11,851	9%	5 - 12 Years	9,526	7%	
Asian/ Pacific Islander	15,922	12%				13 - 14 Years	1,780	1%	
More Than One Race	2,823	2%	Migratory Workers			15 - 19 Years	9,178	7%	
Other/ Unknown	20,388	15%				20 - 34 Years	55,875	41%	
Language			Patients	2,691	9%	35 - 44 Years	17,422	13%	
			Encounters	12,160	3%	45 - 64 Years	28,700	21%	
Primary Language Not English	ı	19%				Over 65 Years	6,020	4%	

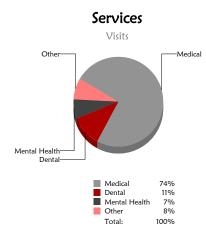


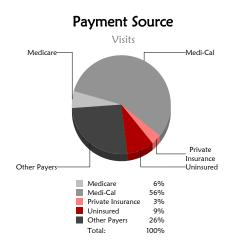
# California Community Clinics and Health Centers











#### The Services

	Provide	er FTEs	Encounters		Top Community Services
Medical *	83.4	53%	313,061	74%	Outreach
Dental **	27.6	18%	47,103	11%	Social Services
Mental Health ***	24.0	15%	29,508	7%	Education
Other***	22.7	14%	32,720	8%	Homeless
Total	157.7		422,392		Nutrition

<sup>\*</sup>Physicians, physician assistants, family nurse practioners, certified nurse midwives, visiting nurses. \*\*Dentists and Registered Dental Hygienists \*\*\*Psychiatrists, clinical psychologists, and licensed clinical social workers. \*\*\*\*Other providers billable to Medi-Cal

### Revenue and Utilization by Payment Source

Program	Patients ^ ^		Encounters		Revenue		
Medicare Medi-Cal	5,636 73.234	4% 54%	23,873 237.307	6% 58%	Gross Patient Revenue Net Patient Revenue	\$109,630,534 \$89,947,471	
All County ^ ^ ^	37	0%	3,618	1%			
Covered California	1,502	1%	3,309	1%	Other Operating Revenue		
PACE Patients	279	0%	16,687	4%	Federal	\$11,122,378	
Private Insurance	8,059	6%	14,100	3%		\$11,122,376	
Uninsured Services ^ ^ ^ ^	47,184	35%	37,872	9%	State		
Other	728	1%	25,048	6%	County/Local	\$3,522,745	
BCCCP^^	990	1%	1,410	0%	Private	\$3,037,081	
CHDP^^	2,047	1%	4,424	1%	Donations/Contributions	\$2,613,011	
Family PACT ^ ^	27.415	20%	54,744	13%	Other	\$6,633,409	

Patient counts for Episodic programs (BCCP, CHDP, Family PACT) are duplicated. BCCCP = Breast and Cervical Cancer Control Program; CHDP = Child Health and Disability Prevention Program;

Because of their philosophy and by necessity, CCHCs have been vigilant about controlling the cost of care, and the untoward effects of deferred or neglected care, by promoting a broad range of preventive health services specifically targeted to the particular needs of their communities and patient populations. The federal Office of Management and Budget has found the Health Center Program to be one of the ten most effective federal programs and the most effective program under the federal Health and Human Services Agency. Despite enormous challenges, CCHCs have persisted in their mission to serve their local communities.

All information compiled by Jeanita Harris, Sr. Data Analyst, CPCA. Numbers are based on 2015 OSHPD data.



Family PACT = Family Planning Access Care and Treatment program.

County Indigent/CMSP/MISP, San Diego County Medical Plan, LA County Public/Private Parternship, and Other County Programs. ^ ^ ^ Free and Self-Pay/ Sliding Fee Programs.