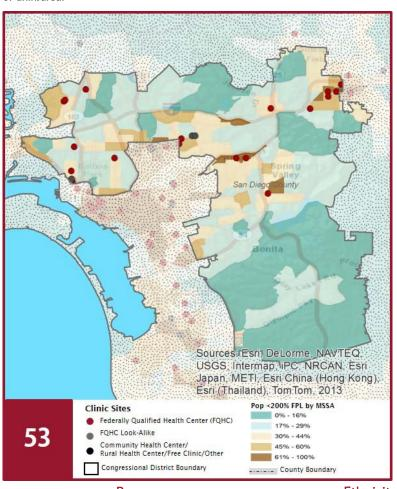
CALIFORNIA COMMUNITY CLINICS AND HEALTH CENTERS

2018 Congressional District 53
Representative Susan A. Davis



The Clinics

Community Clinics and Health Centers (CCHCs) are nonprofit health care practices located in low income and medically underserved areas. CCHCs share a common mission to serve everyone who walks through their doors, regardless of their ability to pay. The term CCHC include Federally Qualified Health Centers (FQHC), FQHC Look-Alikes, Migrant Health Centers, Rural and Frontier Health Centers, and Free Clinics. CCHCs are an essential segment of the safety net. In many California Counties, they provide a significant proportion of comprehensive primary care services to those who are publicly subsidized



Clinic Types

Total Number of CCHCs	22
Federally Qualified Health Center sites	17
Federally Qualified Health Center Look-Alike sites	0
95-210 Rural Health Center sites	0

Demographics

Patients	200,486	
Female	123,265	61%
Male	77,221	39%
19 Years & under	54,318	27%
Encounters	637,125	

Poverty Levels

Under 100%	130,424	65%
100 - 138%	19,143	10%
139 - 200%	9,627	5%
201 - 400%	4,359	2%
Over 400%	1,537	1%
Unknown	35,396	18%

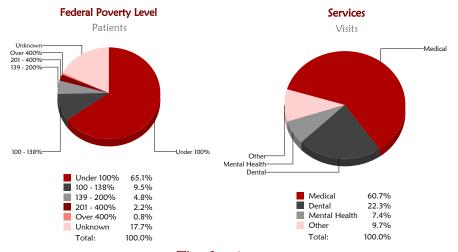
Ra	Race Ethnicity				Age			
White (including Hispan	ic) 126,283	63%	Hispanic	75,843	38%	Less than 1 Year	4,794	2%
Black	17,726	9%	Non-Hispanic	100,399	50%	1 - 4 Years	12,274	6%
Native American	2,268	1%	Unknown	24,244	12%	5 - 12 Years	19,712	10%
Asian/ Pacific Islander	12,253	6%				13 - 14 Years	4,281	2%
More Than One Race	4,033	2%	N. 41			15 - 19 Years	13,257	7%
Other/ Unknown	37,923	19%	Migrato	ry Workers		20 - 34 Years	62,325	31%
1			Patients	804	0%	35 - 44 Years	26,533	13%
Language			Encounters	2,884	0%	45 - 64 Years	46,634	23%
Primary Language Not English 3		31%				Over 65 Years	10,676	5%



CALIFORNIA COMMUNITY CLINICS AND HEALTH CENTERS

Congressional District 53 Representative Susan A. Davis





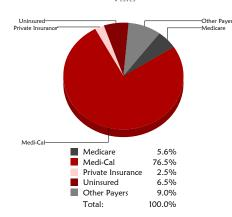
The Services

	Provide	r FTEs	Encounters		
Medical *	120.6	50%	386,691	61%	
Dental **	29.4	12%	142,024	22%	
Mental Health ***	39.8	16%	46,925	7%	
Other***	53.2	22%	61,485	10%	

^{*}Physicians, physician assistants, family nurse practioners, certified nurse midwives, visiting nurses,

Payment Source





% of Health Centers providing other significant services

Vision Services	18%
Basic Lab Services	86%
Radiology Services	14%
Pharmacy Services	27%
Urgent Care Services	0%
Substance Abuse Services	50%
Womens Health Services	77%

\$ 192,670,357

Revenue and Utilization by Payment Source

Program	Patients '	~ ^	Encounters Patient Revenue		ue	
Medicare	9,483	5%	35,371	6%	Gross Patient Revenue (charged	
Medi-Cal	143,418	72%	487,128	76%	Net Patient Revenue (collected)	\$152,023,113
All County*	19	0%	3,934	1%	Other Operating Revenue	
Private Insurance	6,445	3%	15,890	2%	Federal	\$14,534,778
Uninsured Services**	38,565	19%	41,311	6%	State	\$1,408,020
Covered California	2,184	1%	5,386	1%	County/Local	\$5,916,014
PACE	300	0%	19,089	3%	Private	\$2,401,787
Other	72	0%	173	0%	Donations/Contributions	\$152,372
BCCCP**	1,409	1%	1,988	0%	Other	\$16,234,273
CHDP**	1,923	1%	2,594	0%	T . 10 5	
FamilyPACT**	14,671	7%	24,261	4%	Total Operating Revenue	

^{*} County Indigent/CMSP/MISP, LA County Public/Private Parternship, and Other County Programs. **Free and Self-Pay/ Sliding Fee Programs.

Because of their philosophy and by necessity, CCHCs have been vigilant about controlling the cost of care, and the untoward effects of deferred or neglected care, by promoting a broad range of preventive health services specifically targeted to the particular needs of their communities and patient populations. The federal Office of Management and Budget has found the Health Center Program to be one of the ten most effective federal programs and the most effective program under the federal Health and Human Services Agency. Despite enormous challenges, CCHCs have persisted in their mission to serve their local communities.

All information compiled by Jeanita Harris, Sr. Data Analyst, CPCA. Numbers are based on 2016 OSHPD data.



^{**}Dentists and Registered Dental Hygienists, ***Psychiatrists, clinical psychologists, and licensed clinical social workers.

^{****}Other providers billable to Medi-Cal

^{***} Patient counts for Episodic programs are duplicated (BCCCP = Breast and Cervical Cancer Control Program; CHDP = Child Health and Disability Prevention Program; Family PACT = Family Planning Access Care and Treatment program).