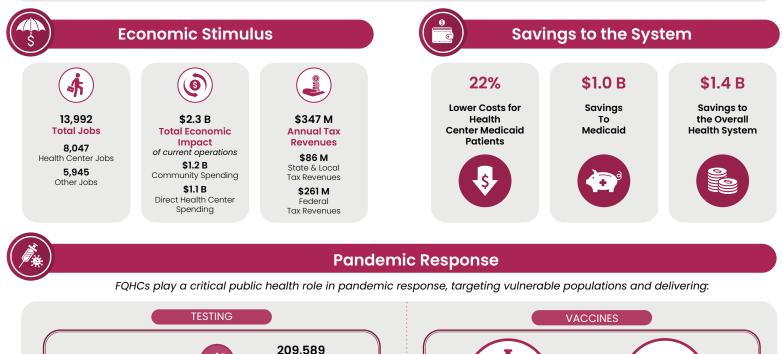
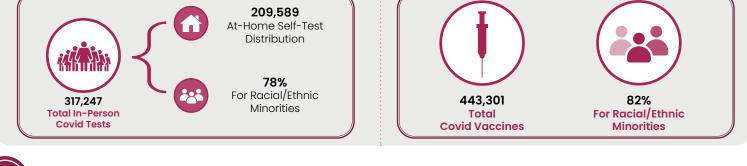
The Value and Impact of Health Center Partners of Southern California



Seventeen Health Center Partners of Southern California health center members provide tremendous value and impact to the communities they serve through CARE FOR VULNERABLE POPULATIONS, SAVINGS TO THE SYSTEM, ECONOMIC STIMULUS, STATE-OF-THE-ART PRACTICES, and INTEGRATED CARE with a focus on MANAGING CHRONIC CONDITIONS, PREVENTATIVE CARE, and QUALITY HEALTH OUTCOMES. They have also played a critical role in PANDEMIC RESPONSE, providing testing, vaccination, and care in-person and virtually, bolstering the public health infrastructure in their communities.

This report highlights their **2021 savings and contributions**, as well as pandemic response data through **December 30,2022.**



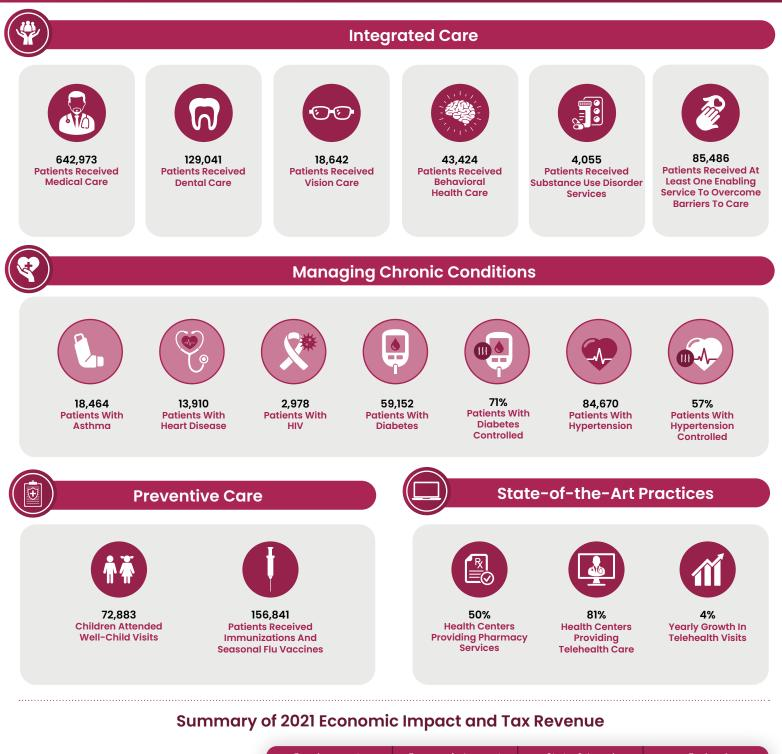


Care for Vunerable Patients 2,050,323 Clinic Visits 94% 74% 24% Identify As An Children & Low Ethnic Ór Racial Adolescents Income Minority 3,087,700 1,037,377 **Total Visits** Virtual Visits 722,289 20 670 5.922 34,962 **4-Year Patient Growth** Aaricultural Veterans Homeless **Patients Served** Workers



The Value and Impact of Health Center Partners of Southern California





		Employment (# of FTEs)	Economic Impact	State & Local Tax Revenues	Federal Tax Revenues	
Community Impact	Direct	8,047	\$1,111,065,864	\$38,254,389	\$170,681,455	
	Indirect	2,029	\$390,828,505	\$12,469,388	\$32,313,871	
	Induced	3,916	\$817,097,818	\$35,670,593	\$57,583,156	
	Total	13,992	\$2,318,992,188	\$86,394,370	\$260,578,482	
				\$346,972,852		



The Value and Impact of Health Center Partners of Southern California



References and Data Sources

- Savings to the System: Nocon et al. Health Care Use and Spending for Medicaid Enrollees in Federally Qualified Health Centers Versus Other Primary Care Settings. American Journal of Public Health: November 2016, Vol. 106, No. 11, pp. 1981–1989.
- Economic Stimulus: Economic impact was measured using 2021 IMPLAN Online from IMPLAN Group LLC, IMPLAN System (data and software), 16905 Northcross Dr., Suite 120, Huntersville, NC 28078, <u>www.IMPLAN.</u> <u>com</u>. Learn more at <u>www.caplink.org/how-economic-impact-is-measured</u>.
- "Low Income" refers to those with earnings at or below 200% of federal poverty guidelines.
- Care for Vulnerable Populations: Bureau of Primary Health Care, HRSA, DHHS, 2020 Uniform Data System.
- Full-Time Equivalent (FTE) of 1.0 is equivalent to one full-time employee. In an organization that has a 40hour work week, an employee who works 20 hours per week (i.e., 50 percent of full time) is reported as "0.5 FTE." FTE is also based on the number of months the employee works. An employee who works full time for four months out of the year would be reported as "0.33 FTE" (4 months/12 months).
- COVID tests and vaccines data comes from data reported by health centers from the HRSA Health Center COVID-19 Survey. Learn more at <u>https://bphc.hrsa.gov/emergency-response/coronavirus-health-center-data</u>.

Acknowledgments

This report was created by Capital Link and funded by **Health Center Partners of Southern California** for its members.

Capital Link is a non-profit organization that has worked with hundreds of health centers and primary care associations for over 25 years to plan for sustainability and growth, access capital, improve and optimize operations and financial management, and articulate value. We provide an extensive range of services, customized according to need, with the goal of strengthening health centers—financially and operationally—in a rapidly changing marketplace.

Capital Link maintains a database of over 16,000 health center audited financial statements from 2005 to 2021, incorporating nearly 85% of all health centers nationally in any given year. This proprietary database also includes UDS data from 2005 through 2021, enabling us to provide information and insights tailored to the industry.

For more information, visit us at <u>www.caplink.org</u>.

Health Centers Included in This Analysis

- 1. Borrego Health
- 2. Community Health Systems, Inc.
- 3. Imperial Beach Community Clinic
- 4. Indian Health Council * (data not included)
- 5. Innercare
- 6. La Maestra Community Health Centers
- 7. Neighborhood Healthcare
- 8. OpSAM
- 9. Planned Parenthood of the Pacific Southwest

- 10. San Diego American Indian Health Center
- 11. San Diego Family Care
- 12. San Ysidro Health
- 13. Southern Indian Health Council, Inc.
- 14. Sycuan Medical-Dental Center
- 15. TrueCare
- 16. Village Family Health Center
- 17. Vista Community Clinic

