## The Value and Impact of

# California's Riverside County



Seven California's Riverside County health center members provide tremendous value and significant impact to the communities they serve through CARE FOR VULNERABLE POPULATIONS, SAVINGS TO THE SYSTEM, ECONOMIC STIMULUS, STATE-OF-THE-ART PRACTICES, and INTEGRATED CARE with a focus on MANAGING CHRONIC CONDITIONS, PREVENTATIVE CARE, and QUALITY HEALTH OUTCOMES. They have also played a critical role in PANDEMIC RESPONSE, providing testing, vaccination, and care, both in-person and virtually, bolstering the public health infrastructure in their communities.

This report highlights their **2021 savings and contributions**, as well as pandemic response data through **December 30, 2022.** 



#### **Economic Stimulus**



2,675 Total Jobs

1,577 Health Center Jobs 1,098 Other Jobs



\$428 M Total Economic Impact

of current operations \$223 M

Community Spending \$205 M

**\$205 M**Direct Health Center
Spending



\$64 M Annual Tax Revenues

**\$16 M** State & Local Tax Revenues

**\$48 M**Federal
Tax Revenues



### Savings to the System

22%

Lower Costs for Health Center Medicaid Patients



\$252 M

Savings To Medicaid



\$328 M


Savings to the Overall Health System






### **Pandemic Response**

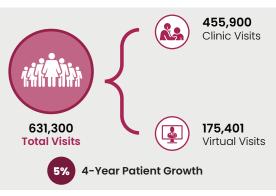
Federally Qualified Health Centers play a critical public health role in pandemic response, targeting vulnerable populations and delivering:

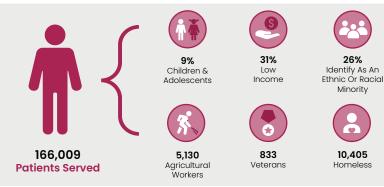






### **Care for Vunerable Patients**







# The Value and Impact of

# California's Riverside County





### **Integrated Care**



151,596 Patients Received Medical Care



20,072 Patients Received Dental Care



3,286
Patients Received
Vision Care



8,002
Patients Received
Behavioral
Health Care



955 Patients Received Substance Use Disorder Services



Patients Received At Least One Enabling Service To Overcome Barriers To Care



# **Managing Chronic Conditions**



3,361 Patients With Asthma



2,363
Patients With
Heart Disease



635 Patients With HIV



11,824 Patients With Diabetes



23%
Patients With
Diabetes
Controlled



15,845 Patients With Hypertension



16% Patients With Hypertension Controlled



#### **Preventive Care**



15,736 Children Attended Well-Child Visits



25,709
Patients Received
Immunizations And
Seasonal Flu Vaccines



#### State-of-the-Art Practices



71% Health Centers Providing Pharmacy Services



86% Health Centers Providing Telehealth Care



1% Yearly Growth In Telehealth Visits

# Summary of 2021 Economic Impact and Tax Revenue

		Employment (# of FTEs)	Economic Impact	State & Local Tax Revenues	Federal Tax Revenues
Community Impact	Direct	1,577	\$205,121,136	\$7,062,393	\$31,510,620
	Indirect	375	\$72,153,407	\$2,302,055	\$5,965,675
	Induced	723	\$150,849,773	\$6,585,381	\$10,630,803
	Total	2,675	\$428,124,316	\$15,949,830	\$48,107,098

\$64,056,928

# The Value and Impact of

# California's Riverside County



#### **References and Data Sources**

- Savings to the System: Nocon et al. Health Care Use and Spending for Medicaid Enrollees in Federally Qualified Health Centers Versus Other Primary Care Settings. American Journal of Public Health: November 2016, Vol. 106, No. 11, pp. 1981-1989.
- Economic Stimulus: Economic impact was measured using 2021 IMPLAN Online from IMPLAN Group LLC, IMPLAN System (data and software), 16905 Northcross Dr., Suite 120, Huntersville, NC 28078, <a href="https://www.implan.com">www.implan.com</a>. Learn more at <a href="https://www.caplink.org/how-economic-impact-is-measured">www.caplink.org/how-economic-impact-is-measured</a>.
- "Low Income" refers to those with earnings at or below 200% of federal poverty guidelines.
- Care for Vulnerable Populations: Bureau of Primary Health Care, HRSA, DHHS, 2021 Uniform Data System.
- Full-Time Equivalent (FTE) of 1.0 is equivalent to one full-time employee. In an organization that has a 40-hour work week, an employee who works 20 hours per week (i.e., 50 percent of full time) is reported as "0.5 FTE." FTE is also based on the number of months the employee works. An employee who works full time for four months out of the year would be reported as "0.33 FTE" (4 months/12 months).
- COVID tests and vaccines data comes from data reported by health centers from the HRSA Health
  Center COVID-19 Survey. Learn more at <a href="https://bphc.hrsa.gov/emergency-response/coronavirus-health-center-data">https://bphc.hrsa.gov/emergency-response/coronavirus-health-center-data</a>.

### **Acknowledgments**

This report was created by Capital Link and funded by California's Riverside County for its members.

Capital Link is a non-profit organization that has worked with hundreds of health centers and primary care associations for over 25 years to plan for sustainability and growth, access capital, improve and optimize operations and financial management, and articulate value. We provide an extensive range of services, customized according to need, with the goal of strengthening health centers—financially and operationally—in a rapidly changing marketplace.

Capital Link maintains a database of over 16,000 health center audited financial statements from 2005 to 2021, incorporating nearly 85% of all health centers nationally in any given year. This proprietary database also includes UDS data from 2005 through 2021, enabling us to provide information and insights tailored to the industry.

For more information, visit us at **www.caplink.org**.



# **Health Centers Included in This Analysis**

- 1. Borrego Health
- 2. Community Health Systems, Inc.
- 3. Innercare
- 4. Neighborhood Healthcare

- 5. Planned Parenthood of the Pacific Southwest
- 6. TrueCare
- 7. Vista Community Clinic

